

DATE: January 10, 2017

TO: Trish Cuckler, Principal

SUBJECT: Hedrick ES - IAQ - Initial Contact - Room 212

On Friday 1/6, I received W.O. #349366: "Room 212 has a very musty smell. Damp or Mold." On Monday 1/9, I inspected room 212. No noticeable water intrusions. I have submitted a P.O. request to have an Air Test done. Should be tested by Friday 1/13, and we should have results back by Monday 1/16. If you have any questions, please contact me. Thanks, Paul

Paul Siddall
Maintenance Energy Auditor (IAQ)
Facility Services
Lewisville ISD
340 Lake Haven Rd
Lewisville, TX 75057



DATE: January 17, 2017

TO: Trish Cuckler, Principal

SUBJECT: Hedrick ES - IAQ - Results report - Room 212

On Tuesday 1/10, Apex-Titan Air tested Rooms 212. It is typically assumed that indoor spore levels in an area with filtered or air conditioned air, and activity levels associated with schools average below the outdoor levels. Data from the airborne fungi sampling indicated that the total indoor concentration of mold/fungi in Room 212, was <u>6.8%</u> of the outdoor levels. Utilizing this theory, the indoor concentrations are within the acceptable guidelines for areas with filtered air or air conditioning. If you have any questions, please call me.

Thanks, Paul

Paul Siddall
Maintenance Energy Auditor (IAQ)
Facility Services
Lewisville ISD
340 Lake Haven Rd
Lewisville, TX 75057



January 12, 2017

Lewisville Independent School District 340 Lake Haven Lewisville, Texas 75057 Attn: Mr. Paul Siddall

Re: Limited Mold Assessment Services

Hedrick Elementary School

Room 212

1532 Bellaire Boulevard

Lewisville, Texas

LISD PO No. 91717567-00 Apex Project No. 725010727045

Introduction

Apex TITAN, Inc., a subsidiary of Apex Companies, LLC (APEX) conducted limited mold assessment activities for the Lewisville Independent School District (Lewisville I.S.D.) within Hedrick Elementary School located at 1532 Bellaire Boulevard in Lewisville, Texas (hereinafter referred to as the "Site"). The investigation was limited to areas of the Site identified by Lewisville I.S.D. as described below. The assessment was performed by Mr. Darren G. Bowden, a State of Texas licensed Mold Assessment Consultant (Lic. No. MAC0321) on January 10, 2017 Apex's mold services definitions and limitations are included as an attachment to this report.

Investigation Areas

Lewisville I.S.D. identified the following physical portions of the Site as the target investigation areas ("Investigation Areas") for mold assessment: readily accessible areas within room 212. Apex's mold assessment services were limited to the Investigation Area(s) identified by Lewisville, I.S.D. Additional areas or portions of the Site were out-of-scope and not included in Apex's mold assessment or this report at this time.

Scope of Work

As set forth in Apex's Mold Assessment Proposal (No. P725010727058) dated January 10, 2017. Apex's scope-of-work was to provide visual and/or analytical mold assessment and related services in the Investigation Areas which included:

Visual Reconnaissance: Apex performed a visual reconnaissance of the Investigation Areas for visible indications of moisture intrusion (as indicated by staining or visible moisture) and/or suspect mold growth. Apex's visual reconnaissance only included readily accessible or visible portions of the Investigation Areas.

Suspect Mold Growth Sampling and Analysis: Apex collected limited ambient air samples for nonviable mold spores utilizing Air-O-Cell cassettes. "Air-O-Cell" refers to slit impaction air sampling cassettes manufactured by Zefon Analytical Accessories, St. Petersburg, Florida.

Site Reconnaissance Observations/Findings and Recommendations

Apex' Mold Assessment Site reconnaissance was performed on January 10, 2017 by Mr. Darren G. Bowden. Apex's visual reconnaissance of the Investigation areas revealed the following:

Temperature and Relative Humidity

Temperature readings collected inside the room was reported as 70.5 degrees Fahrenheit while relative humidity was reported as 48.4 percent. Temperature readings collected outside the building was reported as 72.5 degrees Fahrenheit while outside relative humidity was reported as 45.0 percent.

Relative humidity is a measure of the moisture content of air and is closely tied to the comfort of the office/workplace temperature. As with temperature, there are no regulations governing acceptable office/workplace humidity ranges. Humidity levels in the office/workplace are not only related to health effects, but also have operational impacts on modern office equipment.

Workplace/office temperatures have historically been considered a subjective factor because the perception of uncomfortable temperature levels is specific to each individual. There are no regulations governing acceptable office/workplace temperature ranges, but significant research has been conducted which indicates that there are temperature ranges that are not only comfortable but also result in optimum performance. ASHRAE (American Society of Heating, Refrigerating & Air Conditioning Engineers) has published guidelines describing thermal environmental conditions that at least 80% of the persons who occupy that environment will find acceptable or "comfortable." Table I below explains the applicable limits and guidelines.

Table I								
Acceptable Ranges of Temperature and Humidity								
Relative Humidity Winter Temperatures Summer Temperatures								
30%	68.5 to 76°F	74 to 80°F						
40%	68.5 to 75.5°F	73 to 79.5°F						
50%	68.5 to 74.5°F	73 to 79°F						
60%	68 to 74°F	72.5 to 78°F						

Apex utilized a Protimeter Moisture Measurement System (MMS) instrument (Model No. BLD2000) to measure and diagnose dampness in the drywall within random areas. The MMS is a battery powered handheld unit that is equipped with hydrostick probes to measure moisture content in wood, drywall and other and non-conductive materials. The device measures electrical conductivity of building materials and compares the conductivity readings to an internal, electronic standard reading for normal or "dry" materials.

Moisture content readings were obtained by pushing the moisture probe pins into surfaces. The measured values were then displayed on a colored scale depicting if the materials measured were normal (dry), higher than normal but not critical (at risk) or contained excessive moisture levels (wet). Based on the manufacturer's guidelines, the instrument measurement values are described below:

< 5%	Out of Range				
> 5% but < 16%	Normal				
> 17% but < 20%	Higher than Normal but Not Critical				
> 20%	Excessive Moisture Levels				

Moisture meter readings taken from the walls within the room was >8% which is considered normal by the manufacturer.



Air Monitoring Results

Apex collected one (1) sample from the interior of the investigation area and two (2) samples from the exterior of the building. The microbial samples were analyzed by Steve Moody Micro Services, LLC (SMMS) in Farmers Branch, Texas; SMMS is a State of Texas licensed mold analysis laboratory and accredited under the AIHA Laboratory Quality Assurance Program for Environmental Microbiology.

Air testing performed using spore traps indicated that total airborne mold spores in the classroom was lower as compared to those measured outside of the building at the time the sampling was performed. The total fungal spore concentration within the investigation area was reported as 120 counts/m³, while the exterior level ranged from 1,593 to 1,776 counts/m³.

The American Conference of Governmental Industrial Hygienists (ACGIH) sets forth assessment criteria related to the "indoor/outdoor" relationship where the indoor air quality should be at or below that of outdoor air quality with regard to fungal spores (see ACGIH Bioaerosols, Assessment and Controls publication, 1999).

Suspect Mold

No visible mold was observed during the assessment. An odor was noted during the assessment. The odor may have been a decomposing animal, but is unknown.

Conclusions and Recommendations

Based on Apex's limited assessment and the analytical results collected, it appears that the indoor air quality, as it relates to airborne fungi was within recommended guidelines on the day of the assessment. Additional investigation of the malodor should be performed.

If you have any questions regarding this report or if we can assist you with any other matter, please contact the undersigned at (469) 365-1140.

Sincerely,

Apex TITAN, Inc.

Darren G. Bowden

Senior Program Manager

Texas Mold Assessment Consultant

Lic. No. MAC0321

Attachments: Analytical Results/Chain of Custody, Mold Services Definitions & Limitations



ATTACHMENT 1

Analytical Results/Chain of Custody





Client:

Project:

Project #:

IAQ Mold Report

Summary

2051 Valley View Lane

Farmers Branch, TX 75234 Phone: (972) 241-8460

Hedrick 212 725010727045

Apex Titan, Inc. - Dallas

Lab Job No.: 17F-00332

Report Date: 01/12/2017 12:05 PM

DSHS License No.: LAB0117

AIHA EMPAT ID: 102577

Sample Date: 01/10/2017

Sample Type: Spore Trap Type: Zefon - Air-O-Cell

Test Method: Mold: ASTM D7391-09 - Standard Profile Page 1 of 2

On 1/10/2017, three (3) samples were submitted by Darren Bowden of Apex Titan, Inc. - Dallas (located at 12100 Ford. Rd., Suite 401, Farmers Branch, TX 75234) for Spore Trap, Non-cultured mold analysis. This report consists of three sections; a summary section, a data detail section, and an analytical notes section.

Sample Number	Volume (liters)	Sample Description	Identification		Concentration spores/cubic meter		
1	150	212	Hyphal / Spore Fragments		73	61%	
			Myxomycete / Rust / Smut		13	11%	
			Ascospores		13	11%	
			Pithomyces		7	6%	
			Epicoccum		7	6%	
			Aspergillus / Penicillium		7	6%	
			,	Total:	120	100%	
2	150	Outside	Cladosporium		820	51%	
			Hyphal / Spore Fragments		374	23%	
			Myxomycete / Rust / Smut		140	9%	
			Ascospores		100	6%	
			Drechslera / Bipolaris group		33	2%	
			Basidiospores		33	2%	
			Aspergillus / Penicillium		33	2%	
			Alternaria		33	2%	
			Fusarium		13	<1%	
			Nigrospora		7	<1%	
			Epicoccum		7	<1%	
			7	Total:	1593	100%	



Summary

DSHS License No.: LAB0117 2051 Valley View Lane AIHA EMPAT ID: 102577

Farmers Branch, TX 75234 Phone: (972) 241-8460

Lab Job No.: 17F-00332 Client: Apex Titan, Inc. - Dallas

Report Date: 01/12/2017 **Project:** Hedrick 212 12:05 PM

Project #: 725010727045 **Sample Date:** 01/10/2017

Spore Trap Type: Zefon - Air-O-Cell Sample Type: Spore Trap, Non-cultured

Test Method: Mold: ASTM D7391-09 - Standard Profile Page 2 of 2

On 1/10/2017, three (3) samples were submitted by Darren Bowden of Apex Titan, Inc. - Dallas (located at 12100 Ford. Rd., Suite 401, Farmers Branch, TX 75234) for Spore Trap, Non-cultured mold analysis. This report consists of three sections; a summary section, a data detail section, and an analytical notes section.

Sample Number	Volume (liters)	Sample Description	Identification		Concentration spores/cubic meter		
3	150	Outside	Cladosporium	967	54%		
			Hyphal / Spore Fragments	394	22%		
			Ascospores	167	9%		
			Myxomycete / Rust / Smut	127	7%		
			Aspergillus / Penicillium	27	2%		
			Fusarium	13	<1%		
			Drechslera / Bipolaris group	13	<1%		
			Curvularia	13	<1%		
			Alternaria	13	<1%		
			Pestalotia / Pestalotiopsis	7	<1%		
			Oidium	7	<1%		
			Nigrospora	7	<1%		
			Pithomyces	7	<1%		
			Chaetomium	7	<1%		
			Basidiospores	7	<1%		
			Tota	ıl: 1776	100%		

Results may not be reported except in full. Data contained in this test report relates only to the samples tested. This report does not express or imply interpretation of

Moody Labs assumes no responsibility for the manner in which these samples were collected or handled prior to being received at this laboratory. Moody Labs assumes no responsibility for the qualifications of personnel performing sampling and/or interpretations of this data.

Analyst(s): Nina Mims

Lab Manager: Heather Lopez

Lab Director: Bruce Crabb

Approved Signatory: Bene Call

Thank you for choosing Moody Labs

SMLMS v11.99



Client:

IAQ Mold Report

Data Detail

2051 Valley View Lane

Farmers Branch, TX 75234 Phone: (972) 241-8460

Lab Job No.: 17F-00332

DSHS License No.: LAB0117

AIHA EMPAT ID: 102577

Project: Hedrick 212 **Report Date:** 01/12/2017 12:05 PM

Project #: 725010727045 **Sample Date :** 01/10/2017

Sample Type: Spore Trap, Non-cultured Spore Trap Type: Zefon - Air-O-Cell

Test Method: Mold: ASTM D7391-09 - Standard Profile

Apex Titan, Inc. - Dallas

This report consists of three sections; a summary section, a data detail section, and an analytical notes section. Results may not be reported except in full.

Sample ID:	1				2			3				
Location:	212			Outside			Outside					
Media Expires On:	Nov 2017			Sep 2017			Sep 2017					
Notes Included:												
Volume:			150		150					150		
	raw ct.	MDL	spores/m³		raw ct.	MDL	spores/m³		raw ct.	MDL	spores/m³	
Alternaria					5	6.67	33	2%	2	6.67	13	<1%
Ascospores	2	6.67	13	11%	15	6.67	100	6%	25	6.67	167	9%
Aspergillus / Penicillium	1	6.67	7	6%	5	6.67	33	2%	4	6.67	27	2%
Basidiospores					5	6.67	33	2%	1	6.67	7	<1%
Chaetomium									1	6.67	7	<1%
Cladosporium					123	6.67	820	51%	145	6.67	967	54%
Curvularia									2	6.67	13	<1%
Drechslera / Bipolaris group					5	6.67	33	2%	2	6.67	13	<1%
Epicoccum	1	6.67	7	6%	1	6.67	7	<1%				
Fusarium					2	6.67	13	<1%	2	6.67	13	<1%
Hyphal / Spore Fragments	11	6.67	73	61%	56	6.67	374	23%	59	6.67	394	22%
Memnoniella												
Myxomycete / Rust / Smut	2	6.67	13	11%	21	6.67	140	9%	19	6.67	127	7%
Nigrospora					1	6.67	7	<1%	1	6.67	7	<1%
Oidium									1	6.67	7	<1%
Pestalotia / Pestalotiopsis									1	6.67	7	<1%
Pithomyces	1	6.67	7	6%					1	6.67	7	<1%
Stachybotrys												
TOTALS	18		120	100%	239		1593	100%	266		1776	100%
Analyst		Nin	a Mims		Nina Mims				Nina Mims			
Analysis Date		1/1	2/2017		1/12/2017				1/12/2017			
Debris Rating	4			2		2						
Debris Composition												
Fibers	2/5			1/5			1/5					
Inorganic/Other	2/5			2/5			2/5					
Insect Parts	0/5			0/5			0/5					
Pollen	0/5			2/5				2/5				
Skin/Dander			4/5		0/5			0/5				

End of Data Detail section 17F-00332

7F-00332 SMLMS v11.99



Analytical Notes

DSHS License No.: LAB0117

AIHA EMPAT ID: 102577

2051 Valley View Lane

Farmers Branch, TX 75234 Phone: (972) 241-8460

Client: Apex Titan, Inc. - Dallas Lab Job No.: 17F-00332

Project: Hedrick 212 **Report Date:** 01/12/2017 12:05 PM

Project #: 725010727045 Sample Date: 01/10/2017
Sample Type: Spore Trap, Non-cultured Spore Trap Type: Zefon - Air-O-Cell

Test Method: Mold: ASTM D7391-09 - Standard Profile Page 1 of 2

This report consists of three sections; a summary section, a data detail section, and an analytical notes section. Results may not be reported except in full.

NOTE: No abnormalities or exceptions noted during analysis. All samples suitable for analysis.

NOTE: No discernable field blanks were included with this sample set.

Methods

Method: ASTM D7391-09. A standard spore trap reading consists of a 30% reading for small spores; 100% of the sample is read for medium and large spores. A 100% reading is provided for containment samples, upon request, or otherwise as noted. Use final spore concentrations, not raw spore counts, for interpretation of results.

Calculation: Spores/cubic meter = (Raw spore count)*(MDL)

Note: MDL (Minimum Detection Limit) is calculated based upon 1 raw spore count.

Moody Labs recommends two significant figures for calculated values based on ASTM D7391-09.

This report must not be used by the customer to claim product certification, approval, or endorsement by AIHA, ISO, or any agency of the Federal Government.

Debris Rating Key

- 0 No linear trace detected
- 1 Trace particulate/debris
- 2 Light particulate/debris
- 3 Moderate particulate/debris.
- 4 Substantial particulate/debris
- 5 Extensive particulate/debris
- 6 Field blank
- 10 Hold Sample
- 11 Modified Analysis per Client Instructions

NOTE: Particulate/debris are defined as skin, fibers, pollen grains, insect parts, fungal and/or other non-fungal particles.



Analytical Notes

2051 Valley View Lane

Farmers Branch, TX 75234 Phone: (972) 241-8460

Client: Apex Titan, Inc. - Dallas Lab Job No.: 17F-00332

Project: Hedrick 212 **Report Date:** 01/12/2017 12:05 PM

Project #: 725010727045 Sample Date: 01/10/2017
Sample Type: Spore Trap, Non-cultured Spore Trap Type: Zefon - Air-O-Cell

Test Method: Mold: ASTM D7391-09 - Standard Profile Page 2 of 2

This report consists of three sections; a summary section, a data detail section, and an analytical notes section. Results may not be reported except in full.



LAB#102577



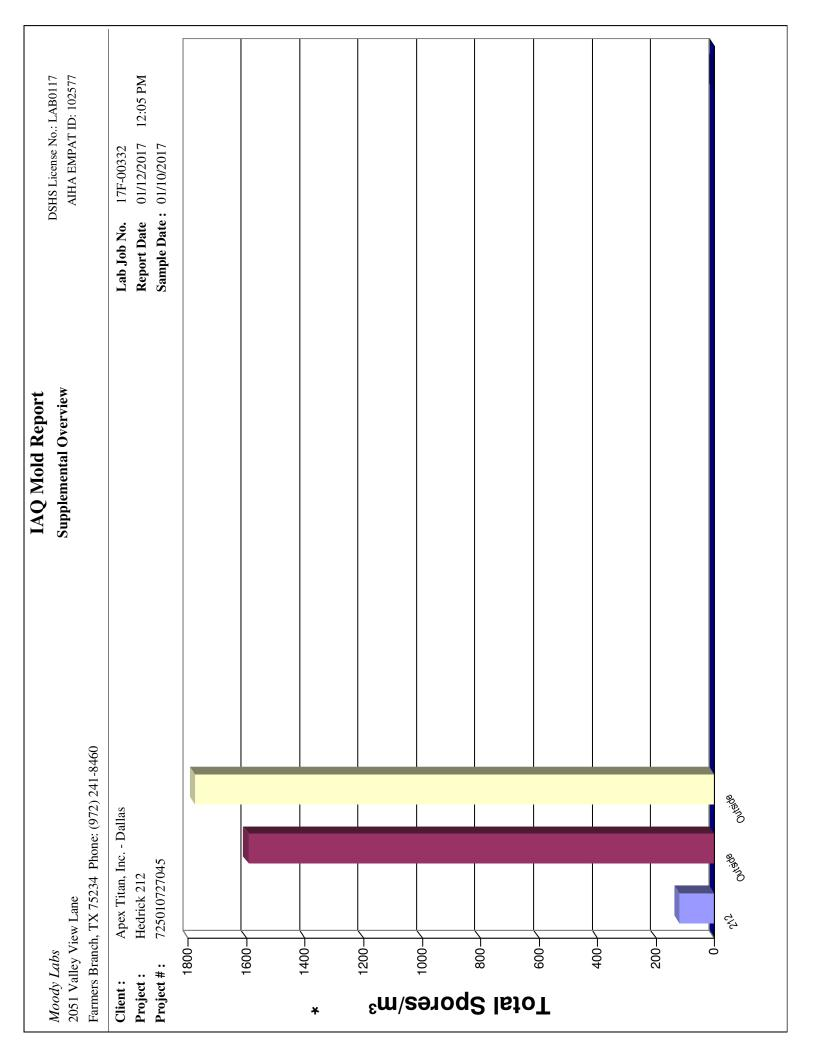




DSHS License No.: LAB0117

AIHA EMPAT ID: 102577

End of Analytical Notes section 17F-00332





2051 Valley View Lane

IAQ Mold Report

Supplemental Overview

AIHA EMPAT ID: 102577 DSHS License No.: LAB0117

Farmers Branch, TX 75234 Phone: (972) 241-8460

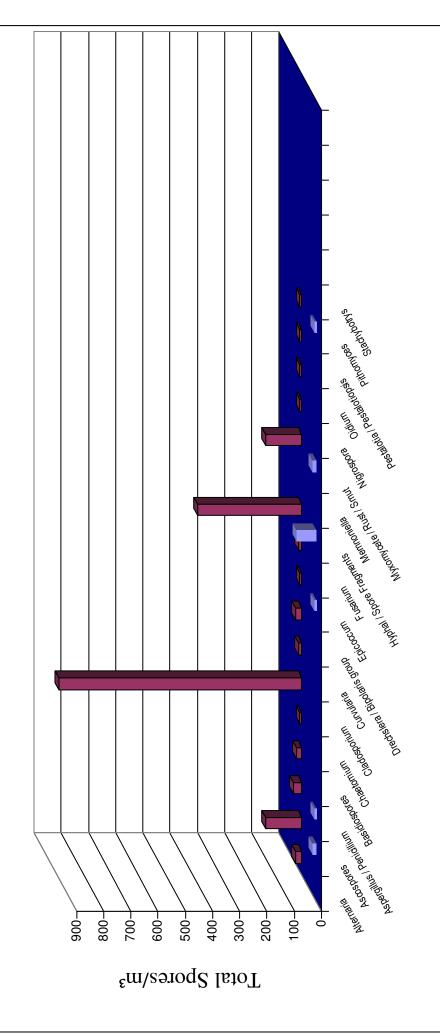
Apex Titan, Inc. - Dallas Hedrick 212 Project : Client:

725010727045 Project #:

■ Sample ■ Average Reference 1 □ Average Reference 2

12:05 PM 01/12/2017 17F-00332 Report Date Lab Job No.

Sample Date: 01/10/2017



Average Reference 1 = Outside, Outside



Supplemental Overview

DSHS License No.: LAB0117 AIHA EMPAT ID: 102577

> Farmers Branch, TX 75234 Phone: (972) 241-8460 2051 Valley View Lane

Apex Titan, Inc. - Dallas Client:

725010727045 Hedrick 212 Project #: Project:

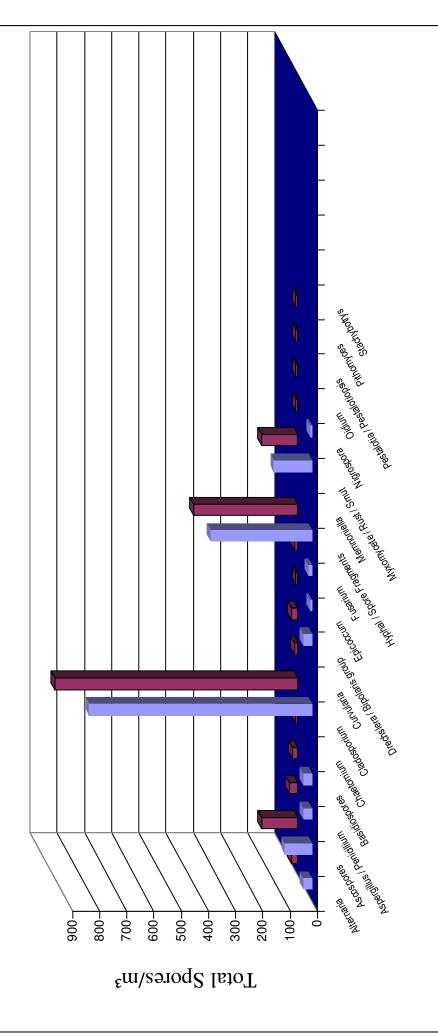
Outside

■ Sample ■ Average Reference 1 □ Average Reference 2

17F-00332 Lab Job No.

12:05 PM 01/12/2017 Report Date

Sample Date: 01/10/2017



Average Reference 1 = Outside, Outside



Supplemental Overview

DSHS License No.: LAB0117 AIHA EMPAT ID: 102577

2051 Valley View Lane

Farmers Branch, TX 75234 Phone: (972) 241-8460

Client: Apex Titan, Inc. - Dallas

Project: Hedrick 212

Project #: 725010727045

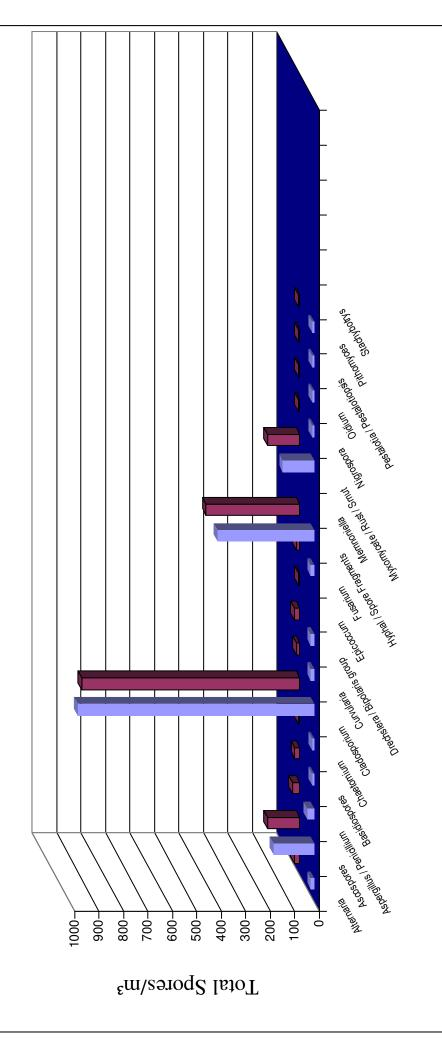
Outside

■ Sample ■ Average Reference 1 □ Average Reference 2

Lab Job No. 17F-00332

Report Date 01/12/2017 12:05 PM

Sample Date: 01/10/2017



Average Reference 1 = Outside, Outside

End of Supplemental Overview section

'F-00332



Chain of Custody

	1		20117	4 - 1
Lab Job #	V	17-	りしかつる	KUC
Lab Job #				
Lab Job #				
				

ASBESTOS P	*Please call in adva LM	nce for imm	nediate, after-hour, 8	k weekend pricing of MOLD	& availabili	ty.*	Page	e of
Bulk PCM Air (740)	Immediate 1 day Analyze	e All	☐ Positive Stop	Direct Exam Standard Air Expanded Air Culture** Analyze Bla	r 📋	Immediate Immediate Immediate 10-14 days Yes	☐ 1 day ☐ 1 day ☐ 1 day ☐ 1 day	2 day
TOTAL DUST		_		**Turnaround			□ No ect to Cultur	re Growth**
Air 7402 (Mod Bulk Water/Wipe/N Analyze Blan *Late night an Billing Compa Submitter's Con Submitter's Nan Project: Contact Inforn E-mail Results to	ethod Late Night* diffied) 1 day 1 day Micro Vac 1 day ks Yes alysis surcharges apply np / City: Apel npany: Apel ne: Dien Hedrick nation: Name: :	6 hr	□ 3 day □ 5 day □ 3 day	BACTERIA** Colony Coun CC + Gram S Coliform & E Legionella OTHER:	nts (CC) Stain i. coli (P/A	# of Sample Sample Date Project #:_ Phone #: Mobile #: Fax #:	3 day 3 day 13 day 14 days	5 day 5 day /s // フォン
Please review paper Notes:	work and samples before submit	tting to lab. Uns	ealed / improperly packaged	/ damaged / expired san	nples or excessi	ve administrative	requests may in	cur additional fees
Sample #	Sample	e Descript	ion	Vol. / Area (if applicable)		Location	/ Notes	
2	DIZ OUTSINE			150 150				
Released by:	16		Date / Time:	Received By:	1.10	٠.١٢	1.03	/ Time:
<u> </u>	· · · · · · · · · · · · · · · · · · ·	·					Date /	/Time:

ATTACHMENT 2

Mold Services Definitions & Limitations/Standard of Care and Reliance





Mold Services Definitions & Limitations

"Mold" defined. Mold is a general term used to describe various types of singled-celled naturally occurring biological organisms occurring worldwide. For purposes of this report the term "mold" is broadly defined to include any living or dead fungi or related products or parts, including spores, hyphae, and mycotoxins.

Limited Scope of Mold Assessment. The scope of Apex's mold assessment services as reflected in the Proposal and this report are limited in that (i) they were physically limited to certain portions of the building structure (e.g., the Client identified Investigation Areas); and (ii) limited by accessibility to building materials or components within the Investigation Area(s). In contrast to a Limited Assessment" is a comprehensive assessment, which involves destructive sampling methods and the scope of the assessment typically extending to the entire building structure.

Time sensitive. Mold assessments are essentially a "snap shot in time," and the results are only relevant at the time of site reconnaissance. Because mold, when biologically active, is a living organism, its presence is influenced and controlled by environmental conditions. Mold assessments, therefore, are "time sensitive" in that the presence and concentration of mold and similar organisms in building structures or in the air is directly influenced by environmental conditions (such as humidity, moisture, nutrients and substrates), whether natural or caused by man, which conditions may vary significantly over relatively short periods of time.

Methodologies. Currently, mold assessment methodologies and protocols are governed by persuasive guidelines (rather than promulgated federal/state or local regulations). Presently, there is no data that supports a threshold limit or dose-response relationship for exposure to mold aeroallergens, individual pathogens, opportunistic pathogens and/or mycotoxins. The Occupational Safety and Health Administration (OSHA), the National Institute of Occupational Safety and Health (NIOSH) and other non-governmental associations, have not yet established permissible exposure limits (PELs), recommended exposure limits (RELs), or other limit values for aeroallergens. Because no limit values presently exist, Apex will not and cannot represent that the site contains no harmful microbes, mold, fungi, or their metabolites, or other latent conditions beyond those identified by the limited scope of this mold assessment.

Findings limited. Findings from a limited mold assessment are limited because of the nature of the information obtained (e.g., visual reconnaissance of readily accessible areas of building structures, interview information, anecdotal information, and limited sampling data derived from one or more specific sampling events). Apex cannot warrant the accuracy of prior or subsequent information/data, reports and services performed by other firms at the Site. Apex assumes no responsibility or liability for errors in information or data provided by or through the client or third party sources. Apex's services are not to be construed as legal or medical interpretation or advice.

Moisture Intrusion Limitation. Apex performs mold assessment services and is not a moisture intrusion, HVAC, roofing, plumbing or building envelope specialist. However, during the course of conducting its mold assessment services, Apex will report observed areas of apparent moisture intrusion. Apex does not and will not investigate the cause or causes of such observed moisture intrusion. In the event apparent moisture intrusion is observed, Apex will recommend

that the client contact a specialist (i.e., plumbing contractor, building envelope specialist, HVAC contractor, water intrusion specialist, etc.) to assist the client in determining the specific cause or causes of the moisture intrusion and remedial options.

Standard of Care

Apex performed its Services in accordance with generally accepted practices of the profession undertaken in similar services at the same time and in the same geographical area. No other warranties, expressed or implied, apply to the Services hereunder or this report.

Reliance

Apex's proposal for this project, services and this report have been prepared on behalf of and for the exclusive use of Lewisville Independent School District solely for their use and reliance in assessing the presence of mold in the Investigation Areas of the site. Lewisville Independent School District is the only party to which Apex explained the risks and limitations of the services and was solely involved in shaping the scope of services. Accordingly, reliance on this report by any other party may involve assumptions leading to an unintended interpretation of findings and opinions. With the consent of the client, Apex may offer reliance to third parties or contract with other parties to develop findings and opinions related to such party's unique risk management concerns. Notwithstanding the foregoing, reliance by any and all third parties upon the proposal, the Services or this report shall be limited in the aggregate to all relying parties to the fair market value of the Services provided by Apex.

